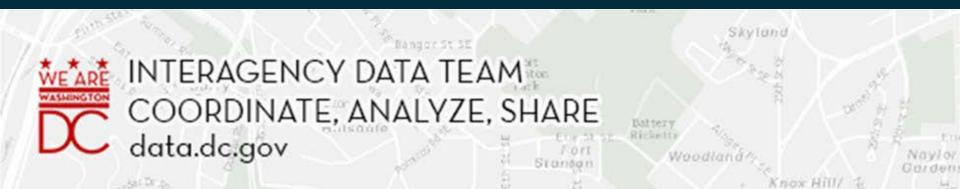


Interagency Data Team March 7, 2018







AGENDA

- Welcome, News & Updates
 Barney Krucoff, Interim CTO, OCTO
- Using Data as a Strategic Asset
 Amber Ivey, Senior Associate, Pew Charitable Trust
- Public Publications of Enterprise Data Inventory
- Chief Data Officer's Annual Report to Mayor Bowser





WELCOME AND RUN THROUGH AGENDA

Barney Krucoff
Interim Chief Technology Officer
Office of the Chief Technology Officer



DATA REPORT

Mario Field
Data Curation Program Manager
Office of the Chief Technology Officer



DATA REPORT - SINCE JANUARY2018

NEW & UPDATES

- Food Commercial Kit
- Food Waste Drop Off
- Impervious Surface2017
- Liquor License
- Hunger Heat Map
- Bus Line
- Bus Stop
- Camera Enforcement
- District Property

- Community Garden
- Community Supported Agriculture
- District Development (WDCEP)
- Emergency Food Provider
- Group Meal Center
- Healthy Corner Store
- Joyful Market
- Low Food Access Area
- Notary Public
- Office Aging Lead Agency Site

- Other Bus Line
- PlanimetricRedaction Area
- School Garden
- Transportation Analysis Zone
- Urban Agriculture
- Women Infant Child (WIC) Store
- Ward





DATA REPORT - NEXT BATCH

- Enterprise Data Inventory
- Agency List Statutory
- Books and Barbershops
- Census Tract 1930
- DPW Tonnage Recycling/Trash
- Juvenile Arrest
- Parking Meter
- Shot Spotter
- Stop and Frisk









Using Data as a Strategic Asset

Interagency Data Team

March 7, 2018

Amber Ivey

Senior Associate, Data as a Strategic Asset aivey@pewtrusts.org





Pew Charitable Trusts

The Pew Charitable Trusts is driven by the power of knowledge to solve today's most challenging problems.

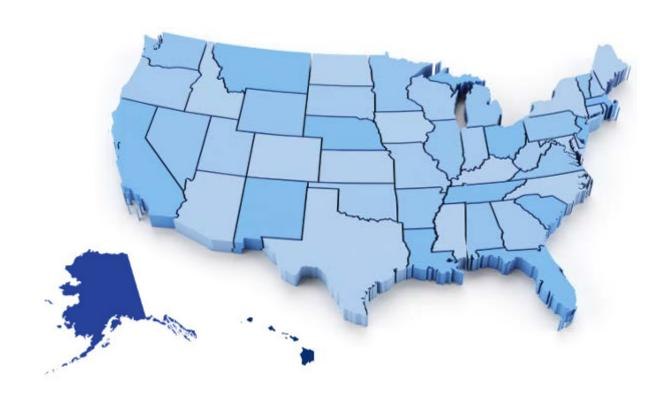
Pew applies a rigorous, analytical approach to improve public policy, inform the public and invigorate civic life.



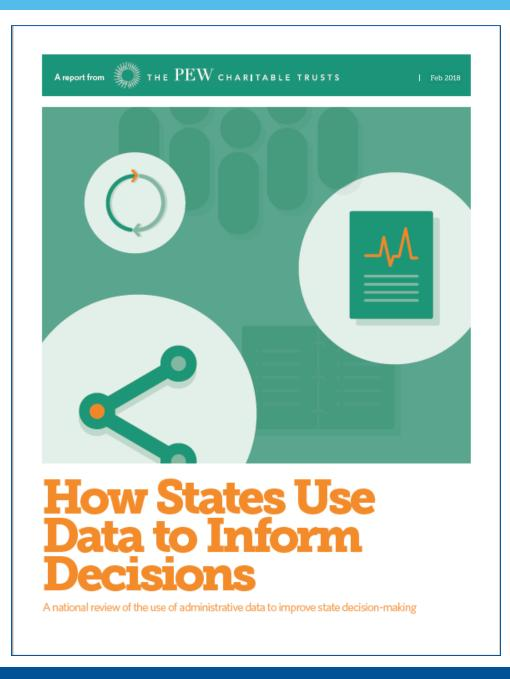


Data as a Strategic Asset (DASA)

Initiative to increase knowledge of how data is being utilized in all 50 states and the District of Columbia.













"Data's an untapped resource, like having a bunch of oil or gold in your land."

Robert Manuel, Louisiana's chief data officer, in a May 2016 Pew interview



4 strategic ways states use data for decision-making

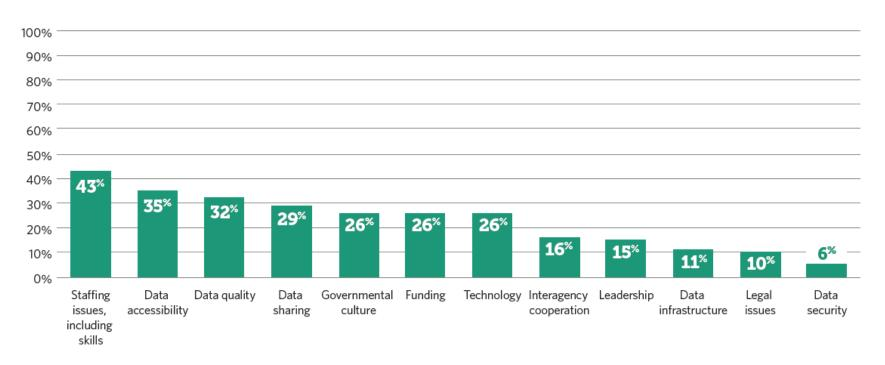


- Craft policy responses to complex problems
- Improve service delivery
- Manage existing resources
- Examine policy and program effectiveness



Factors Posing Challenges to State Data Work

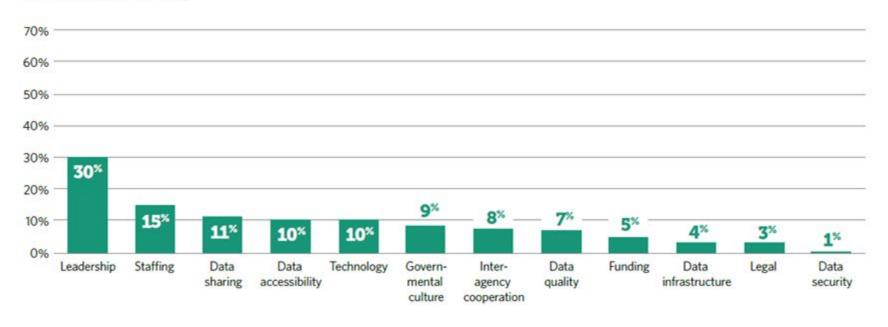
State officials cite staffing issues as the greatest obstacle





Supporting Factors in State Data Work

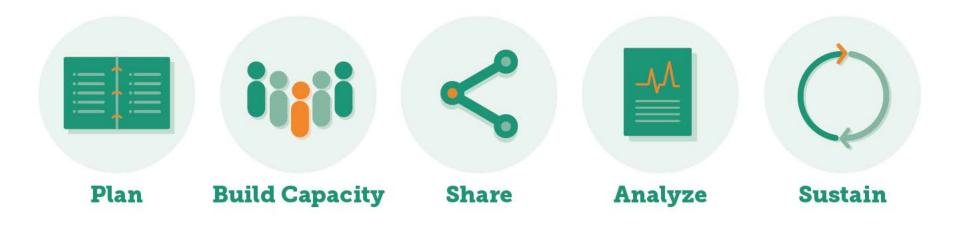
State officials cite leadership as the greatest support to analyzing data for decision-making





5 key actions to promote data-driven decision-making











Plan

Plan ahead by setting up guiding goals and structures



- Data strategy
- Develop data governance
- Take stock of systems







Build Capacity

Build the capacity of stakeholders to effectively use data



- Hire skilled staff
- Leverage partnerships
- Dedicate funding







Share

Ensure that quality data can be accessed and used by stakeholders

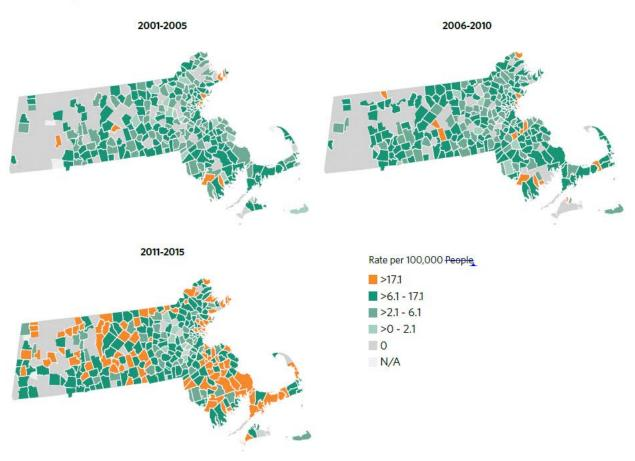


- Improve data quality and access
- Develop enterprise view of data
- Establish data sharing agreements





Average Annual Opioid-Related Death Rate in Massachusetts Per 100,000 residents



Sources: Massachusetts Registry of Vital Records and Statistics, Massachusetts Department of Public Health







Analyze

Analyze data to create meaningful information



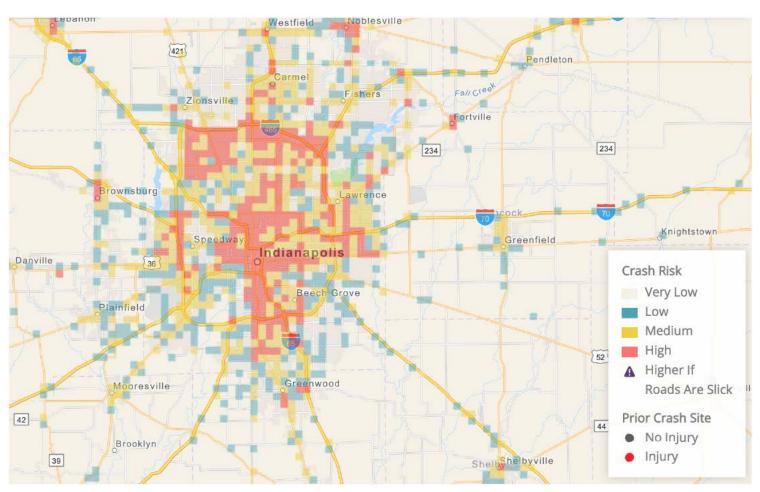
- Analyze data to extract information
- Visualize data
- Use findings to make decisions





Indiana Crash Risk Map

Interactive platform predicts automobile crash risks on roads



Source: Indiana State Police, "Daily Crash Prediction Map," https://in.gov/isp/3268.htm







Sustain

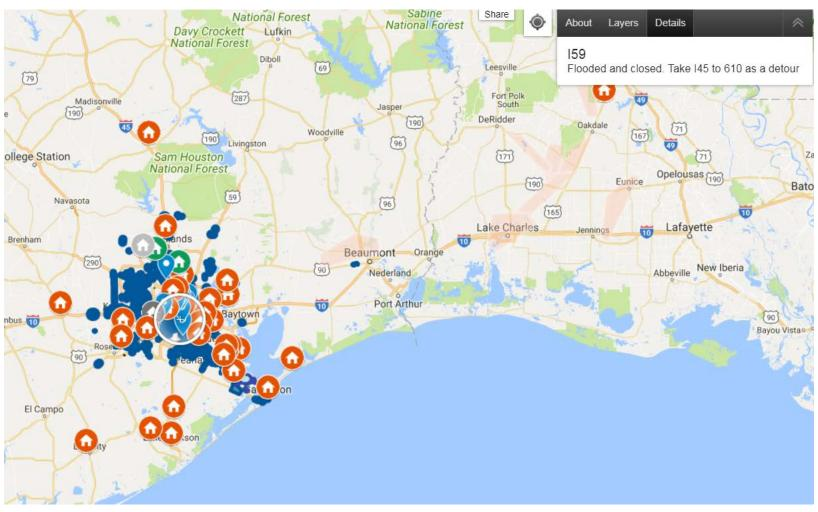
Sustain support for continued data efforts



- Enhance leader's commitment
- Enact legislation
- Culture











Any Questions???





Thank you!

Amber Ivey

Senior Associate, Data as a Strategic Asset aivey@pewtrusts.org



Review of Enterprise Dataset Inventory

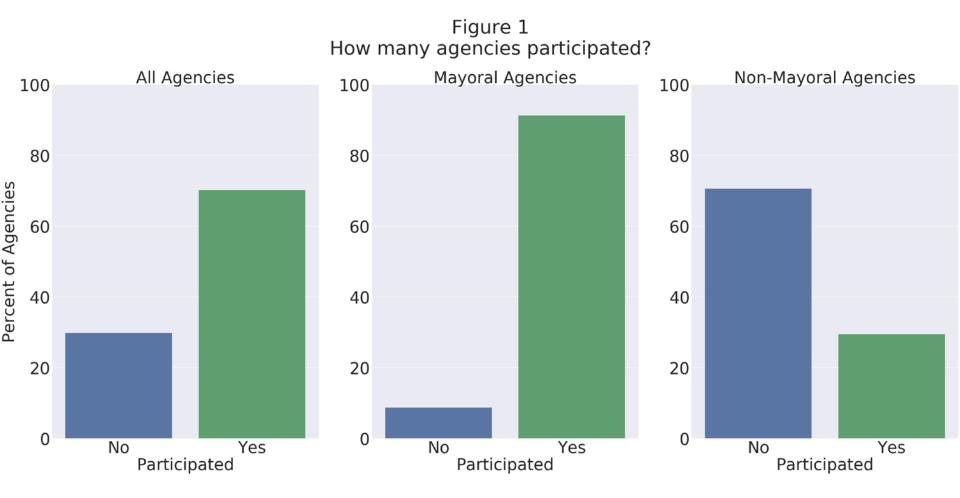
Barney Krucoff, Interim Chief Technology Officer
Peter Casey, Senior Data Scientist
Office Chief Technology Officer

Interagency Data Team Meeting Wednesday, March 7, 2018

Enterprise Dataset Inventory Analysis

- The following analysis is **preliminary and subject to change**
- Analysis of current metadata derived from EDI





50



Number of Data Sets

Figure 3 How does the number of datasets recorded relate to an agency's budget?



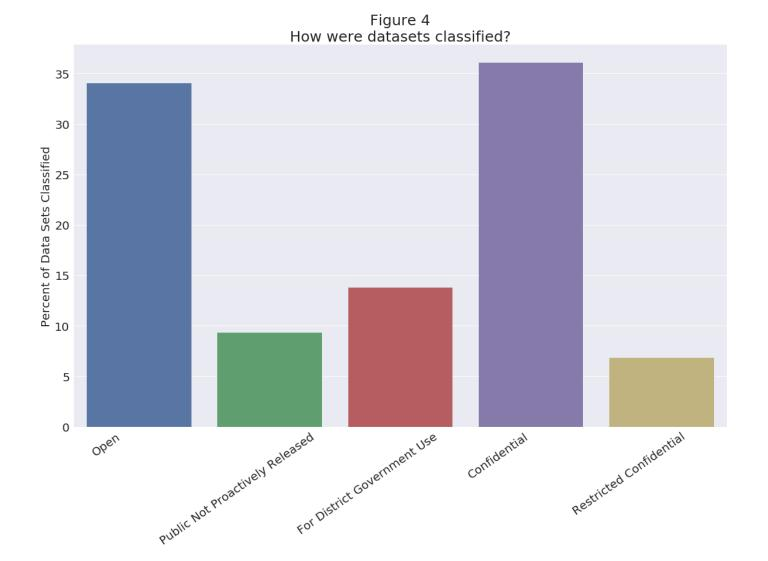
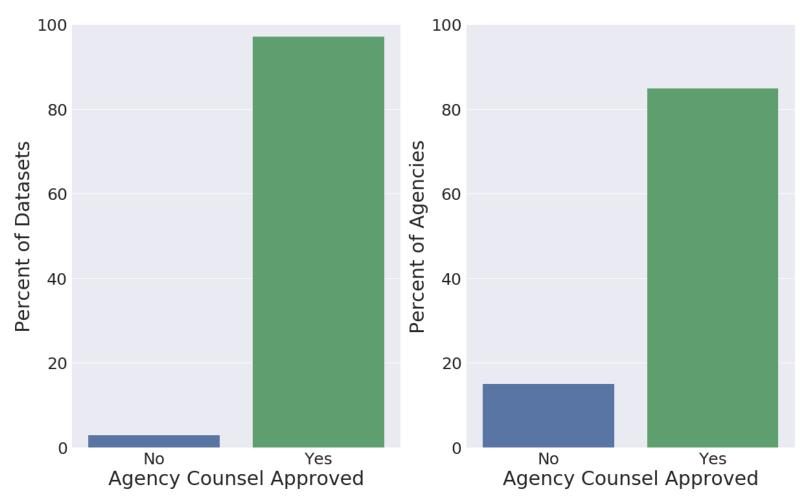
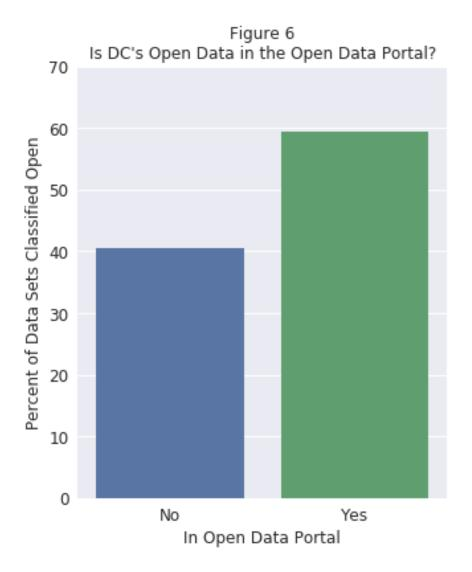
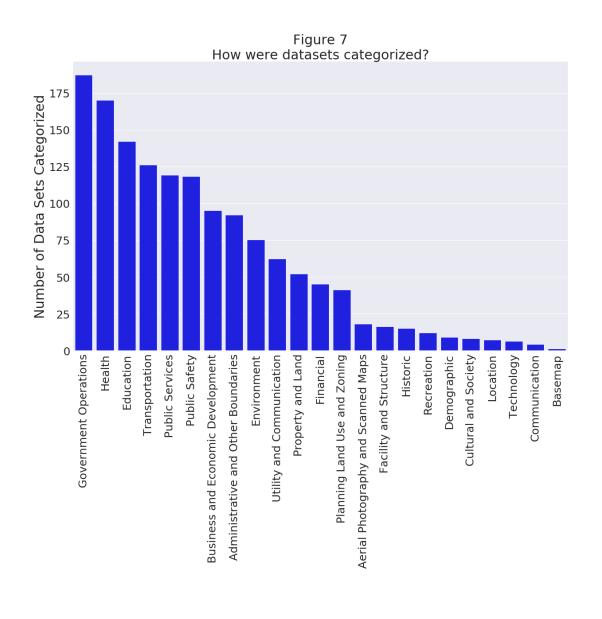


Figure 5
Were dataset classifications approved by Agency General Counsel?









Data Team Goals for the Coming Year

- Extend eMOU system to support data sharing agreements
- Develop modernized data backend to support analytics
- Provide more assistance to agencies for proactive FOIA release
- Formalize data submission standards

Draft Recommendations

- For City Administrator: Develop key performance indicators (KPIs) to encourage agency participation in Enterprise Dataset Inventory
- For Mayor: Change annual report publication from Nov. 1 to Monday of Sunshine Week
- For Council: Encourage agency participation in EDI and get data from inventory, rather than ask for agencies about data for performance hearings
- For Mayor and Council:
 - Adopt reasonable and uniform retention policy for email
 - Legislation to strengthen and clarify the FOIA exemption for critical infrastructure information
 - Legislation to mandate participation in EDI





TABLEAU SERVER

- Internal Clustered Servers
 - Operational Production
- External Clustered Servers
 - In operation, but ETL updates tests was delayed (dependency Informatic server version update)
 - Begin testing workflow with DPW





TABLEAU DESKTOP TRAINING

Training Dates

- March 14 and 15 (FULL)
- April 11 and 12 (FULL)
- May 16 and 17 (FULL)

Tim.Harwood@dc.gov for information.

 June 13 and 14 limited availability - 9 seats left!

> Sign up: https://tableau-june-13and-14.eventbrite.com/

We are developing an intermediate class for Tableau, trying for July/August time frame for the first class.





TABLEAU - JAN & FEB ATTENDANCE

Tableau Training Participation by Agency

Last Updated: 2/9/2018

Agency	<u>=</u>	Month of Training	7₹ ℃
Grand Total	28	(AII)	
DC Public Schools (DCPS)	1	✓ January	
Department of Disability Services (DDS)	3	✓ February	
Department of Employment Services (DOES)	3	October	
Department of Health (DOH)	5	November	
Department of Housing and Community (DHCD)	1	December	
Department of Human Services (DHS)	3	Attendance Count	
Department of Insurance, Securities and Banking (DISB)	1	1	5
Department of Small and Local Business Development (DSLBD)	1		
District Department of Transporation (DDOT)	1		
Metropolitan Police Department (MPD)	5		
Office of Contracting and Procurement (OCP)	3		
Office of the Chief Financial Officer (OCFO)	1		





MICROSTRATEGY UPDATES

Connectors

- DC Open Data site
- XML
- Tableau (From Tableau to MicroStrategy)
- Elastic Search
- SalesForce
- QuickBase
- OneDrive
- Hadoop

Dashboards

- QuickBase Usage dashboard
- Public Litter Receptacle
 Dashboard and Mobile App
 (with Write-Back
 functionality)
- FOIA Employee Dashboard

Clustering

- Intelligence Server clustering
- Web clustering (In progress)



MICROSTRATEGY TRAINING

 Introductory Training open to District agency staff

Scheduled March 27th and 28th
 Details early next week





OPEN DISCUSSION ©

